Living up to Life



Leica DM100 & Leica DM300

Affordable Innovation for the First-time Scientist



Affordable Innovation for the Next Generation of Scientists

Students learn best when their equipment is easy to use and constructed to be robust enough for trouble free operation each day.

Leica Microsystems, with 165 years of microscope design and manufacturing experience, combines the latest technology in optics, mechanics, and illumination in the new Leica DM100 and DM300 student microscopes. These microscopes provide students with the capabilities they need to study the finest details in all the life sciences.

Construction that lasts

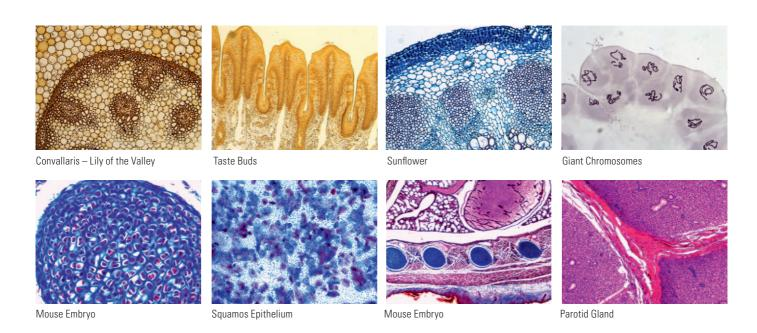
> Focus drive design has been proven in the clinical laboratory

Brilliant illumination

› Leica EZLite™ LED illumination produces crisp, clear images

View the finest details

> Outstanding optical quality reveals the finest specimen details











Benefits: Leica DM100 & DM300

Robust construction:

- Maintenance-free, sealed, brass shaft, focus mechanism; the same design that is used in Leica Microsystems' clinical microscopes provides accurate focus control over the life of the microscope
- Spring-loaded, high-magnification objectives prevent broken specimen slides
- Designed to International Safety Standards

Optimized Illumination and Optics:

- LED illumination saves the cost of replacement lamps and provides a cool white light for over 20 years of average use at 80% lower energy consumption
- › Leica EZLite™ illumination system provides an evenly illuminated field of view for accurate specimen viewing
- The illumination system provides stable, true daylight quality with a wide brightness ratio of 200 to 1

 Superb optical performance as a result of the illumination, objective, viewing tube, and eyepiece working seamlessly together

Student Friendly:

- > Coaxial focus mechanism for intuitive control
- Compact size with small footprint for easy storage and carrying
- Continuous light intensity control for comfortable viewing with specimens of various thickness and color
- › Leica EZTube™ binocular and monocular tubes with integrated eyepieces prevent loss
- Provides continuous 360° tube rotation for shared viewing and easy storage

Flexibility:

- > Pre-configured outfits for easy ordering
- Choice of monocular or binocular tube depending on budget









Leica DM100

- › Affordable entry-level microscope
- Fixed stage with stage clips for accurate manual specimen manipulation
- Pre-centered, pre-focused condenser lens built into the stage for student-friendly operation
- Clearly labeled disc diaphragm for matching aperture with objective for maximum resolution
- > Commonly configured with monocular tube for economy

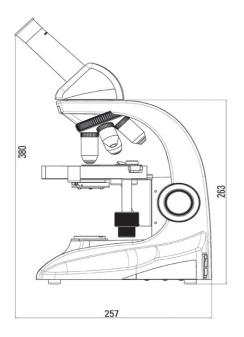
Leica DM300

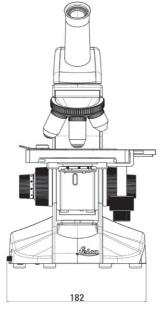
- Second level microscope for full lab sessions
- Built-in mechanical stage with low position X/Y controls for accurate specimen movement at high magnifications
- Pre-centered, pre-focused professional condenser system for maximizing illumination
- Clearly labeled adjustable iris diaphragm for fine tuning the image resolution
- Commonly configured with binocular tube for comfortable viewing during longer lab sessions

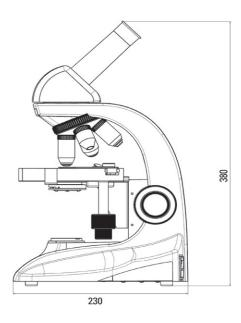
Outfit Matrix

| ATTENTION: POWER CORD MUST BE ORDERED SEPARATELY | | 13 613 301 | 13 613 302 | 13 613 303 | 13 613 304 | 13 613 305 |
|--|--|---|---|--|--|--|
| | | Leica DM100 LED, Monoc, Fixed Stage, Disc Diaphragm, E1 4x, 10x, 40x, Dust Cover, User Documents | Leica DM300 LED, Monoc, Mechanical Stage, Abbe Condenser, E1 4×, 10×, 40×, Dust Cover, User Documents | Leica DM300 LED, Monoc, Mechanical Stage, Abbe Condenser, E1 4×, 10×, 40×, 100×, oil, Dust Cover, User Documents | Leica DM300 LED, Binoc, Mechanical Stage, Abbe Condenser, E1 4×, 10×, 40×, 100×, oil, Dust Cover, User Documents | Leica DM300 LED, Binoc, Mechanical Stage, Abbe Condenser, E2 Plan 4×, 10×, 40×, 100×, oil, Dust Cover, User Documents |
| Stands | | | | | | |
| 13 613 310 | Leica DM100 Stand, Fixed Stage, Disc Diaphragm, Dust Cover, User Documents | X | | | | |
| 13 613 311 | Leica DM300 Stand, Mechanical Stage, Abbe Condenser, Dust Cover, User Documents | | X | X | X | X |
| Tubes | | | | | | |
| 13 613 320 | Monocular Leica EZTube™ with eyeguard and pointer | Х | Х | X | | |
| 13 613 322 | Binocular Leica EZTube™ with eyeguards, with pointer in right eyepiece | | | | X | Х |
| E1 Objecti | ves | | | | | |
| 13 394 000 | Achromat 4×/0.10 | X | X | X | X | |
| 13 394 005 | Achromat 10×/0.25 | X | X | X | X | |
| 13 394 010 | Achromat 40×/0.65 | X | X | X | X | |
| 13 394 015 | Achromat 100×/1.25 oil | | | X | X | |
| E2 Plan Ob | jectives | | | | | |
| 13 494 020 | Plan Achromat 4×/0.10 | | | | | X |
| 13 494 025 | Plan Achromat 10×/0.25 | | | | | Х |
| 13 494 030 | Plan Achromat 40×/0.65 | | | | | Х |
| 13 494 035 | Plan Achromat 100×/1.25 oil | | | | | Х |
| Accessori | es | | | | | |
| 13 614 800 | Immersion oil, 10 ml | | | Х | Х | Х |

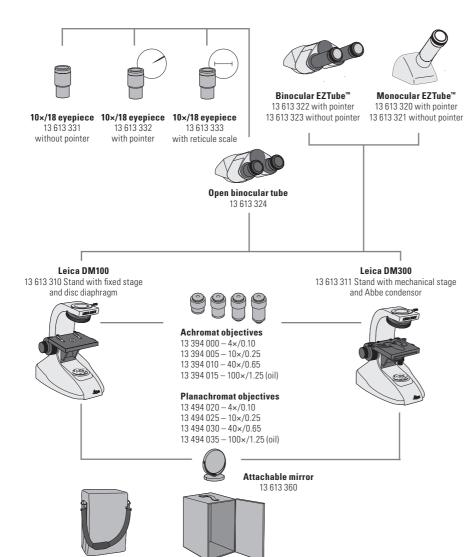
Dimensions



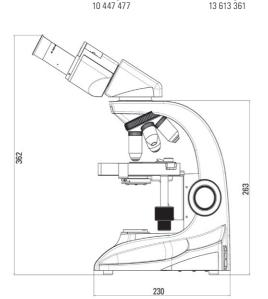


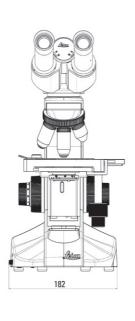


System Diagram



Hard storage case





BASIC COMPONENTS

| 13 613 331 | 10×/18 eyepiece without pointer |
|------------|---|
| 13 613 332 | 10×/18 eyepiece with pointer |
| 13 613 333 | 10×/18 eyepiece with reticule scale |
| 13 613 320 | Monocular EZTube™ with pointer |
| 13 613 321 | Monocular EZTube™ without pointer |
| 13 613 322 | Binocular EZTube™ with pointer |
| 13 613 323 | Binocular EZTube™ without pointer |
| 13 613 324 | Open binocular tube |
| 13 613 310 | Leica DM100 Stand with fixed stage and disc diaphragm |
| 13 613 311 | Leica DM300 Stand with mechanical xy-stage and Abbe condenser |
| 13 394 000 | Objective Achromat 4×/0.10 NA |
| 13 394 005 | Objective Achromat 10×/0.25 NA |
| 13 394 010 | Objective Achromat 40×/0.65 NA |
| 13 394 015 | Objective Achromat 100×/1.25 (oil) |
| 13 494 020 | Objective Planachromat 4×/0.10 |
| 13 494 025 | Objective Planachromat 10×/0.25 |
| 13 494 030 | Objective Planachromat 40×/0.65 |
| 13 494 035 | Objective Planachromat 100×/1.25 (oil) |
| | |

OPTIONS

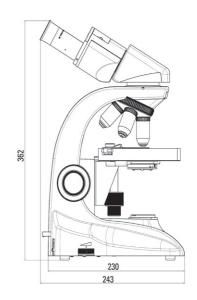
| 10 447 477 | Soft storage case |
|------------|-------------------------|
| 13 613 361 | Hard storage case |
| 13 614 800 | Immersion oil 10 ml |
| 13 613 363 | Simple polarization kit |
| 13 613 360 | Attachable mirror |

REPLACEMENTS

| 13 613 300-100 | User Document |
|----------------|------------------|
| 13 596 010 D | ust cover |
| 13 613 362 Pa | air of eyeguards |
| 13RFAG30003 | Replacement Fus |

INTERNATIONAL POWER CORDS

| 13 613 900 | U.S. | |
|------------|--------------------|-----|
| 13 613 901 | Europe Continental | |
| 13 613 902 | U.K. | - : |
| 13 613 903 | Switzerland | 0 |
| 13 613 904 | Denmark | 0 |
| 13 613 905 | Italy | (|
| 13 613 906 | Australia | |
| 13 613 907 | China | |
| 13 613 908 | Japan | |
| 13 613 909 | Israel | (3) |
| 13 613 910 | South Africa | |
| 13 613 911 | India | 0 0 |
| 13 613 912 | Argentina | |
| | | |





Specifications Leica DM100 & DM300

SEPARATE EYEPIECES

- High eyepoint
- > 10×/18 eyepieces fixed
- Available with or without pointer and with a measuring reticule
- > Foldable eyeguards
- > 23.2 mm mounting diameter

EZTUBE™ MONOCULAR TUBE

- 45 degree viewing angle
- > 10×/18 eyepiece integrated into eyetube
- > Attached to stand with 2 set screws
- Rotatable mounting
- Available with and without pointer

STAND

- > Stand shape protects controls
- > Stand construction die-cast aluminium
- External fuses
- › Knurled nosepiece control
- 4 position nosepiece
- Drop in holder for 32 mm mounted or not mounted filters

EZTUBE™ BINOCULAR TUBE

- Preset diopters for corrected vision
- > 30° viewing angle
- > 10×/18 high eyepoint eyepieces integrated > into eyetubes >
- > Attached to stand with 2 set screws
- Rotatable mounting
- › Available with and without pointer
- Interpupillary distance range52 mm 75 mm

OPEN BINOCULAR TUBE

- > Accepts separate 10×/18 eyepieces
- > Left eyetube with diopter focus
- > 30° viewing angle
- > Attached to stand with 2 set screws
- Rotatable mounting
- Interpupillary distance range52 mm 75 mm

EZLITE™ ILLUMINATION

- Preset field aperture
- LED illumination 6000 K temp, 25,000 h life at full intensity
- > Continuous intensity adjustment
- Illumination enough for viewing at lowest intensity
- > Simple polarizing kit available

CONDENSER

- > Prefocused and precentered condenser
- Leica DM100 NA = 0.65 –
 Disc diaphragm with magnification indicators
- Leica DM300 NA = 0.9/1.25 oil –
 Adjustable diaphragm with magnification labels

STAGE

- Leica DM100 Fixed Size:13.0 cm (X) × 12.4 cm (Y)
- › Leica DM300 Mechanical Right handed
- > Size: 13.5 cm (X) × 13.5 cm (Y)
- \rightarrow Travel: 7.8 cm (X) \times 3.6 cm (Y)
- Front loading specimen holder for one standard slide

FOCUS

- Coaxial focus controls
- > Self-adjusting focus mechanism
- > 300 microns per fine focus rotation
- > Calibrated in 3 micron increments

CERTIFICATIONS

> cULus, CE, RoHS

SHIPPING

- Dimensions: 45 cm × 31.5 cm × 42 cm
- > Weight: 6.5 kg